
CITY WIDE HOME INSPECTORS

PRE-LISTING HOME INSPECTION REPORT



109 McKenzie Way, Bradford, Ontario

Report Number: 21050244

Inspection Date: 2021-05-10

Prepared by: City Wide Home Inspectors

PO Box 325

Tottenham, Ontario, LOG 1W0

Phone: (416)203-0333

Toll Free: 1-877-203-0474

Website: www.citywidehomeinspectors.com

Inspector: Michael Fournier

Email: info@citywidehomeinspectors.com

Copyright © 2021 2061490 Ontario Inc. o/a City Wide Home Inspectors

City Wide Home Inspectors PO Box 325

Tottenham, Ontario, L0G 1W0

Office: (416)203-0333 Toll free: 1-877-203-0474

info@citywidehomeinspectors.com www.citywidehomeinspectors.com



May 11, 2021

Inspection Address: 109 McKenzie Way, Bradford, Ontario

Report Number: 21050244

At your request, an inspection of the above property was performed on 2021-05-10. **City Wide Home Inspectors** is pleased to submit the enclosed report. This report is a professional opinion based on a visual inspection of the accessible components of the home. This report is not an exhaustive technical evaluation. An evaluation of this nature would cost many times more.

Please understand that there are limitations to this inspection. Many components of the home are not visible during the inspection and very little historical information is provided in advance of the inspection. While we can reduce your risk of purchasing a home, we cannot eliminate it, nor can we assume it. Even the most comprehensive inspection cannot be expected to reveal every condition you may consider significant to ownership. In addition to those improvements recommended in our report, we recommend that you budget for unexpected repairs. On average, we have found that setting aside roughly one percent of the value of the home on an annual basis is sufficient to cover unexpected repairs.

The Standards of Practice prohibits us from making any repairs or referring any contractors. We are not associated with any other party to the transaction of this property, except as may be disclosed to you.

The information provided in this report is solely for your use. **City Wide Home Inspectors** will not release a copy of this report without your written consent.

Thank you for selecting our company. We appreciate the opportunity to be of service. Should you have any questions about the general condition of the house in the future, we would be happy to answer these. There is no fee for this telephone or email consulting. Our fees are based on a single visit to the property. If additional visits are required for any reason, additional fees may be assessed.

Sincerely,

Michael Fournier, Owner City Wide Home Inspectors

Certified Master Inspector, CMI Certified Mould Inspector, IAC2

Certified Commercial Property Inspector, CCPI

Certified Infrared Camera Property Inspector, CICPI

BUILDING DATA

BUILDING DATA

Approximate Age: 1 to 3 yrs

Building Type: Single Family Detached

Building Style: Two Story General Appearance: Satisfactory

Main Entrance Faces: For the sake of this report North

Weather Condition: Overcast
Temperature: 0 to 10 C
Ground cover: Dry
Occupancy: Occupied

REPORT LIMITATIONS

This report is intended only as a general guide to help the client make his own evaluation of the overall condition of the home, and is not intended to reflect the value of the premises, nor make any representation as to the advisability of purchase. The report expresses the personal opinions of the inspector, based upon his visual impressions of the conditions that existed at the time of the inspection only. The inspection and report are not intended to be technically exhaustive, or to imply that every component was inspected, or that every possible defect was discovered. No disassembly of equipment, opening of walls, moving of furniture, appliances or stored items, or excavation was performed. This inspection is a limited visual examination of the readily accessible systems and components of the home only.

This inspection is conducted in compliance with the standards of practice of the International Association of Certified Home Inspectors (Inter-NACHI), a copy of which is available at www.citywidehomeinspectors.com/sop.

Systems and conditions which are not within the scope of the building inspection include, but are not limited to: pools spas or their related equipment, formaldehyde, lead paint, asbestos, toxic or flammable materials, and other environmental hazards; pest infestation, playground equipment, efficiency measurement of insulation or heating and cooling equipment, internal or underground drainage or plumbing, any systems which are shut down or otherwise secured; water wells (water quality and quantity) zoning ordinances; intercom; security systems; heat sensors; central vacuum systems, cosmetics or building code conformity. Any general comments about these systems and conditions are informational only and are not within the scope of this inspection.

The inspection report should not be construed as a compliance inspection of any governmental or non-governmental codes or regulations. The report is not intended to be a warranty or guarantee of the present or future adequacy or performance of the structure, its systems, or their component parts. This report does not constitute any express or implied warranty of merchantability or fitness for use regarding the condition of the property and it should not be relied upon as such. Any opinions expressed regarding adequacy, capacity, or expected life of components are general estimates based on information about similar components and occasional wide variations are to be expected between such estimates and actual experience. We recommend that any deficiencies noted in this report be repaired or corrected after consultation with reputable qualified contractors. It is suggested that more than one quote be obtained before commencing with repairs.

The sellers' property information sheet (SPIS) may be referred to in this document. This item is a statement that is often completed by the seller regarding the condition of the subject property. The buyer is urged to obtain and review this document, if available, as it contains crucial information. Photographs, taken at the time of this inspection, are to be considered part of this inspection report.

We certify that our inspectors have no interest, present or contemplated, in this property or its improvement and no involvement with tradespeople or benefits derived from any sales or improvements. To the best of our knowledge and belief, all statements and information in this report are true and correct.

We assume no liability for the cost of repair or replacement of unreported defects or deficiencies either current or arising in the future. You agree that in all cases our liability shall be limited to liquidated damages in an amount not greater than the fee you paid us. You waive any claim for consequential, exemplary, special or incidental damages or for the loss of the use of the home/building. You acknowledge that the liquidated damages are not a penalty, but that we intend them to (i) reflect the fact that actual damages may be difficult and impractical to ascertain; (ii) allocate risk between us; and (iii) enable us to perform the inspection for the agreed upon fee.

Should any disagreement or dispute arise as a result of this inspection or report, it shall be decided by arbitration and shall be submitted for binding, non-appealable arbitration unless the parties mutually agree otherwise. In the event of a claim, the Client will allow City Wide Home Inspectors to inspect the claim prior to any repairs or waive the right to make the claim. Client agrees not to disturb or repair or have repaired anything which may constitute evidence relating to the complaint, except in the case of an emergency.

Report Table of Contents

BUILDING DATA	3
REPORT LIMITATIONS	4
SUMMARY*	6
GROUNDS	7
ROOF COVERING	8
CHIMNEY / GUTTERS / SIDING / TRIM	9
EXTERIOR / ELECTRICAL / AC / GARAGE	10
KITCHEN	11
LAUNDRY	11
BATHROOMS	12
INTERIOR ROOMS	14
WINDOWS / FIREPLACES / ATTIC	18
BASEMENT	19
PLUMBING	20
HEATING SYSTEM	21
COOLING SYSTEM	22
ELECTRICAL	22
PHOTOS	23
GENERAL REMARKS	26



ITEMS NOT OPERATING

Joint ensuite left side sink disconnected

MAJOR CONCERNS

None

POTENTIAL SAFETY HAZARDS

None

DEFERRED COST ITEMS

Items that have reached or are reaching their normal life expectancy or show indications that they may require repair or replacement <u>anytime during the next five (5) years.</u>

None

* Items listed in this report may inadvertently have been left off the Summary Sheet. Customer should read the entire report, including the Remarks.

DEFINITIONS

SATISFACTORY (Sat.) - Indicates the component is functionally consistent with its original purpose but may show signs of normal wear and tear and deterioration.

MARGINAL(Marg.) - Indicates the component will probably require repair or replacement anytime within five years.

POOR - Indicates the component will need repair or replacement now or in the very near future.

MAJOR CONCERNS - A system or component that is considered significantly deficient or is unsafe.

SAFETY HAZARD - Denotes a condition that is unsafe and in need of prompt attention.

GROUNDS

		01101					
Service Walks		✓ None		☐ Public sidewalk needs repair			
	☐ Concrete	☐ Flagstone		☐ Brick	☐ Other		
Condition:	☐ Satisfactory	☐ Marginal		□ Poor	☐ Trip Hazard		
	☐ Pitched towards hom	e ☐ Settling crac	eks	☐ Not visible			
Driveway		□ None					
	☐ Concrete	☑ Asphalt		☐ Gravel	☐ Other		
Condition:	☑ Satisfactory	☐ Marginal		□ Poor	☐ Trip hazard		
	☐ Fill cracks and seal	☐ Pitched tow	ards home	☐ Settling cracks			
Patio/Lanai		☑ None					
1 4110/ =41141	☐ Concrete ☐ F	Flagstone	☐ Brick	☐ Kool-Dec	k® □ Other		
Condition:	☐ Satisfactory	☐ Marginal	_ 2	□ Poor	☐ Trip Hazard		
☐ Pitched towards hom			page)	☐ Settling cracks			
Deals			_				
Deck	☑ Treated	☐ None☐ Painted/Stai	☑ Wood		40.00 000000000000000000000000000000000		
Condition:			nea	□ Railing/baius	ters recommended ☐ Not visible		
	☑ Satisfactory	☐ Marginal		□ Poor	□ Not visible		
Deck/Patio/Por		✓ None	☐ Earth	to wood contact	☐ Moisture/insect damage		
Lacks:	☐ Metal straps/bolts/na	ils	☐ Improp	er attachment to h	ouse		
Porch (covered	entrance)	✓ None		☐ Railing/balu	isters recommended		
Support Pier:	□Wood	☐ Concrete		☐ Other	☐ Not visible		
Condition:	☐ Satisfactory	☐ Marginal		□ Poor			
Floor:	☐ Satisfactory	☐ Marginal		□ Poor	☐ Safety Hazard		
Balcony (2nd fl	oor platform)	☑ None	□ Wood	☐ Metal	☐ Other		
Railing:	□ Yes			☐ Railing/balus	ters recommended		
Condition:	☐ Satisfactory	☐ Marginal		□ Poor	☐ Safety Hazard		
Stoops/Steps		□ None		☐ Uneven riser	Safety Hazard		
C.Coparotope	☑ Concrete	□ Wood		□ Other	☐ Railing recommended		
Condition:	☑ Satisfactory	☐ Marginal		□ Poor	☐ Recommend baluster		
	□ Cracked	☐ Settled		☐ Damaged woo			
Fencing		□ None		☐ Type:	✓ Not evaluated		
renoming		L rone		□ Турс.	E Not evaluated		
Landscaping Af	fecting Foundation	(See Remarks p	age)				
Negative grade at:	☐ East ☐ West	□ North □ S	South	☑ Satisfactory			
	☐ Recommend addition	al backfill		☐ Recommend v	window wells/covers		
	☐ Trim back trees/shrul			☐ Wood in conta	act/too close to soil		
	☐ Yard drains observed	- not tested		□ N/A			
Retaining Wall:	1	□Yes		☑ No			
	☐ Concrete	□ Wood		☐ Other	☐ Safety Hazard		
Visual Condition:		☐ Wood ☐ Marginal		□ Poor	— Surviy Huzulu		
	- J				□ No onti sieltl		
Hose Bibs	□ Yes	☑ Yes □ No		☐ No ☐ Not tested	☐ No anti-siphon valve ☐ Not on		
Operates:		LI INU		inot tested	□ NOU OII		
General Comm	ents						

Fencing is not part of a home inspection. General site drainage was properly sloping away from the house. Maintain a positive drainage slope away from the foundation.

ROOF COVERING

General Informa	ation					
Roof Visibility		All				
Inspected From	1	Ground with b	oinoculars			
Style of Roof						
	nation: Gable	☑ Hip	☐ Mansard	□ Shed □	Flat □ Other	
	nation:	☐ Medium	☑ Steep	□ Flat	riat 🗀 Other	
			_ ~~··r			
Roof Covering		1 1	A	·	14.2	
Type: Asphalt	Estimated Laye	ers: 1 layer	Approx	imate age of cover:	: 1 to 3 yrs	
Ventilation Syst	tem					_
	☑ Soffit	☐ Ridge		☐ Gable	☑ Roof	
	☐ Powered	☐ Eaves		☐ Other		
Flashing Materi	al					
Combination:		☐ Asphalt	□ Lea	d □ Rubl	ber □ Not v	risible
□ Copper		☐ Other				
Valley Material						
	☑ Galv./Aluminum	☐ Asphalt		□ Copper	□ N/A	
	□ Not visible	☐ Other		— соррег		
Apparent Cond	ition of the Following a	t Time of Inch	otion (condit	tions reported refl	act visible portic	n only)
Roof Covering	illorror the Following a	Satisfact ☑ Satisfact		IIOHS reported ren ☐ Marginal	ect <u>visible</u> portio	
	☐ Curling	☐ Cupping	1019	☐ Missing tabs/sl		
	☐ Moss Buildup	□ Nail Popp	oing	□ Ponding	□ Burn	Spots
	☐ Exposed Felt	☐ Other	-	_		_
Ventilation		(See Rema	rks page)	(See Attic page)	
		`	1 0 /	` 10	,	
Flashings		☐ Not visi		•	C	□ Poor
	☐ Rusted	□ Recomm	end Sealing	☐ Pulled away fr	om chimney/roof	
Valleys		☑ Satisfact	tory	☐ Marginal	□ Poo	r
	☐ Not visible	□ N/A		☐ Rusted		
	☐ Holes	□ Recomm	end Sealing			
Skylights		□ Yes	☑ No	☐ Satisfactory	☐ Marginal	□ Poor
Plumbing Vents	S	☑ Yes	□ No	☑ Satisfactory	☐ Marginal	□ Poor
0	4-					
General Comm	ents					

Roof covering appeared in overall satisfactory condition at the time of the inspection.

CHIMNEY / GUTTERS / SIDING / TRIM

		- /					
Chimney(s)			✓ None	Location	(s):		
Viewed from:	□ Roof		☐ Ladder at	eaves	☐ Gro	ound w/binocular	
Chase:	☐ Brick ☐ S	Stone	☐ Metal	☐ Fran	ned	☐ Blocks	☐ Stucco
	Evidence of:	☐ Cra	cked chimney	cap 🗆 Loos	se morta	r joints	☐ Loose brick
		☐ Hol	es in metal	☐ Rust		☐ Flaking	
Flue:	☐ Tile	□ Me	tal	☐ Unlined		☐ Not visible	
	Evidence of:	☐ Sca	ling	☐ Cracks		☐ Creosote	
		☐ Hav	ve flue(s) cleaned				(See Remarks page)
☐ Recommend c	ricket/saddle flash	ning		☐ Spark arr	estor/rai	in cap recommer	nded
Gutters & Dow	nspouts		□ None	(See Ren	narks pa	age)	
☐ Insides need to	be cleaned		☐ Ponding				
	☑ Galvanized/A	lum.	☐ Copper		□ Vin	yl	☐ Other
Condition:	☑ Satisfactory		☐ Marginal		□ Poo	or	☐ Rusting
	☐ Hole in main i	run		Leaking:	☐ Cor	rners	☐ Joints
Extension needed:	□ North		☐ South		□ Eas	t	□ West
Siding							
Material:	Brick & Stone	<u>.</u>					
Condition:	☑ Satisfactory		☐ Marginal	□ Poor		☐ Recommend	repair/painting
Window Frame	es						
Material:	Vinyl						
Condition:	☑ Satisfactory		☐ Marginal		□ Poo	or	
	☐ Recommend p	ainting	3	□ Dam	naged w	ood	
Trim, Soffit, Fa	ascia						
Trim Material:	Metal		Condition: S	atisfactory			
Soffit Material:	Metal		Condition: S	atisfactory			
Fascia Material:	Metal		Condition: S	atisfactory			
Caulking							
Condition:	☑ Satisfactory		☐ Marginal		□ Poo	or	
	☐ Recommend a	round		masonry led	ges/corn	ers/utility penetr	rations
General Comm	nents						

Gutters were in overall adequate condition. Siding appeared to be in overall adequate condition. Trim appeared to be intact and in overall maintained condition.

EXTERIOR / ELECTRICAL / AC / GARAGE

		1						
Exterior Wall C			_		_			
Construction Style	: Wood frame	☑ Satisf	factory	Marginal	□ Poor			
Exterior Doors			☑ Entr	ance (1);	Storm (2)	; Patio (3)		
Weather stripping:	☑ Satisfactory		☐ Marg	inal		l Poor		
Condition:	☑ Satisfactory		☐ Marg	inal		l Poor		
Exterior Electri	cal Service							
	☐ Overhead	☑ Uno	derground	Servi	ce drop:	☐ Satisfa	ctory	☐ Needs service
Exterior outlets:	✓ Yes	□ No	•	Oper	ate:	✓ Yes	•	□ No
GFCI protected:	✓ Yes	□ No		 Oper	ate:	✓ Yes		□ No
Reverse polarity:	□ Yes	☑ No		Open	ground:	☐ Yes		☑ No
Overhead wires:	□ Low □	Less th	nan 1 meter	from balc	ony/deck/	window 🗆 Ex	tension co	ord/exposed Romex
Potential safety	hazard:	☐ Yes	S	☑No) (S	See Remarks _I	page)	•
A/C Condenser/	Heat Pump		□ None	Approx	imate age:	1 to 3 yrs		
#1 Brand: Aire-l	Flo							Shutoff: Yes
Condition:	☑ Satisfactory	□ Ma	rginal	□ Poor	□ Rus	sted/dirty	Level: \square	Yes □ No
Garage								
Garage Type:	Attached	Garag	ge Size: D	ouble Car				
Automatic open	er: Yes	Opera	itional: Ye	S				
Safety reverse: I	Present: 🗹 Yes	□No	Operates	s: 🗆 Yes	□ No	☑ Needs		
Floor:	Concrete		☐ Grave	el		l Asphalt		☐ Dirt
	Burners less than	45 cm a	bove garage	e floor:	☑ N/A □	l Yes □ N	No 🗆 Sa	fety hazard
	Condition:	☑ Sati	isfactory	□ Ty	pical crac	ks 🗆 Large	settling cra	acks
Overhead door:	☑ Wood	☐ Fib	erglass	\square M	asonite	☐ Metal		☐ Other
	Condition:	☑ Sati	isfactory	\square M	arginal	□ Poor	□ Repa	ir, replace, paint
Service door:	☑ Satisfactory	□ Ma	rginal	\square Po	or	□ None	_	
Sill plates:	☐ Elevated	☐ Flo	or level	□ Bo	oth	☑ Not vi	sible	☐ Rotted
Electricity prese	ent: ☑ Yes	□ No	GFCI P	rotected:	☐ Yes	☑ No C	perates:	☑ Yes □ No
	Reverse polarity/o	pen gro	ound: 🗆 Y	es □ Sa	fety Haza	rd ☑ No	☐ Handyı	man/ext. cord wiring
Firewall:	(Between garage			\square N/A	✓	Present	☐ Missin	g Damaged
Fire door:	☐ Not verifiable	□ Not	a fire door	. □ Ne	eds repair		ctory	- -
Auto closure:	□ N/A	☑ Sati	isfactory		☐ Inop		Missing	☐ Needs repair
Conoral Comm	nomto.	1						

Doors were reviewed and found to be in working order. Lights appeared to be in normal condition: not all lights were tested. Exterior outlets tested were in normal working order.

KITCHEN

Convertentence				<u> </u>				
Countertops			☑ Satis	factory	⊔N	I arginal	□ Poor	
Cabinets								
Condition:	☑ Satisfactory		☐ Margi	nal	□ Poo	or \square Rec	ommend r	epairs
Plumbing Con	monte							
Faucet leaks:	□ Yes	☑ No		Pipes leak/corro	oded:	□ Yes	☑ No	
Drainage:	☑ Adequate		or	Water pressure:		✓ Adequate	□ Poor	
Walls & Ceiling				1		1		
Condition	✓ Satisfactory	☐ Ma	rginal	□ Poor		☐ Typical cracks	☐ Moist	ire stains
	<u> </u>					= Typical clacks		
Heat Source P	resent		✓ Yes	□ No				
Floor								
Condition	☑ Satisfactory	□ Ma	rginal	□ Poor		☐ Sloping	☐ Squea	ks
							1	
Appliances Dishwasher:	☑ Yes	□ No	(See Re	emarks page) Operates:		☑ Yes	□ No	□ N/A
Range:	☑ Yes			Operates:		☑ Yes	□ No	□ N/A
Oven:	☑ Yes			Operates:		☑ Yes	□ No	□ N/A
Exhaust fan:	☑ Yes			Operates:		☑ Yes	□ No	□ N/A
Refrigerator:	☑ Yes	□ No		Operates:		☑ Yes	□ No	□ N/A
Other:	□ Yes	□ No		Operates:		□ Yes	□ No	□ N/A
Electrical								
Outlets present:	☑ Yes	□ No		Operates:		✓ Yes	□ No	
GFCI protected:	☑ Yes	☑ No		Operates:		☑ Yes	□ No (R	emarks)
Open ground/rev	erse polarity with	in 1 met	ter of water:	□ Yes □ S	Safety F	Iazard ☑ No		
General Comn	nents:							
Cortoral Corri								
Counter top has i	normal wear. Cal	inets ha	ve normal v	vear. Water flow	was n	ormal with several	fixtures one	erated at
						pection. Drain line		
						d had correct polari		
or signs or backu	ip at the time of h	ispection	ii. Outiets w	rere randonny te.	stea and	a naa correct polari	ту, слесрі а	is noted.
			LA	UNDRY				
Room Compo	nents							
Laundry sink:	□ N/A	Faucet	leaks:	□ Yes 5	☑ No	Pipe leaks:	☐ Yes	☑ No
Cross connection			ne apparent	Heat source			□ No	
Room appears ve		□ No		☐ Not visib				
Dryer vented:	□ N/A	5	☑ Wall	☐ Ceiling		☐ Not vented		
•	ground/reverse pol	arity with			es □ S	Safety Hazard	☑ No	
Appliances prese			☐ Dryer	□ Water he		☐ Furnace	☐ Other	
Gas pipe:	ını. ☑ wasne ☑ N/A		shutoff:		aici ∃ No	☐ Cap Needed	□ Safety	Hazard
Gas pipe.	L 11/A	vaive	silutoff.	L 1Cs L	- 110	- Cap Necucu	□ Salety	11azai U
General Comn	nents							

At the time of the inspection the laundry facilities were in satisfactory condition.

BATHROOMS

Daill. Masici D	edroom														
Sinks	Faucet leaks:	☐ Yes	☑ No		Pipes leak:	☐ Yes ☑ No									
Tubs	Faucet leaks:	□ Yes	☑ No		Pipes leak:	□ Yes ☑ No									
Showers	Faucet leaks:	□ Yes	☑ No		Pipes leak:	□ Yes ☑ No									
Toilet:	Bowl loose	□ Yes	☑ No	<i>Operates</i> : ✓ Yes	□ No □ Cracked b										
Whirlpool:	20,1110000	□ Yes	☑ No	Operates: ☐ Yes	□ No										
Shower/Tub area	•	☑ Ceram		☐ Fiberglass	☐ Masonite	☐ Other									
2110 ((01) 1 00 01 01	Condition:	✓ Satisfa		☐ Marginal	□ Poor	☐ Rotted floors									
	Caulk/Grouting r		☐ Yes	☑ No	Where:	_ 1101100 110015									
Drainage:	✓ Satisfactory	100000	☐ Margir		□ Poor										
Water flow:	✓ Satisfactory		□ Margir		□ Poor										
Moisture stains p		□ Walls	☐ Ceiling		_ 1 001										
Outlets present:				cted: ☑ Yes ☐ No	Operates: 🗹 Y	∕es □ No									
outlets present.	Open ground/rev				☐ Yes ☑ No	200 = 110									
	Potential safety				e Remarks page)										
Heat source prese	<u> </u>	Yes	1 CSCIII.		e Hemarins page)										
Exhaust fan:			Operates:	✓ Yes	□ No □ Nois	V									
Windows:				glass □ None □ Ev											
Door:				Does not latch \square H											
General Comm	nents														
noted. Bath: Joint Bed															
	ar com Ensanc														
	Faucet leaker	$\square \mathbf{V}_{\Delta c}$	IVI No		Pines leak:	□ Vas ☑ No									
Sinks	Faucet leaks:	☐ Yes	☑ No ☑ No		Pipes leak:	☐ Yes ☑ No									
Tubs	Faucet leaks:	☐ Yes	☑ No		Pipes leak:	☐ Yes ☑ No									
Tubs Showers	Faucet leaks: Faucet leaks:	□ Yes □ Yes	☑ No ☑ No	Operator: VS	Pipes leak: Pipes leak:	☐ Yes ☑ No ☐ Yes ☑ No									
Tubs Showers Toilet:	Faucet leaks:	□ Yes □ Yes □ Yes	☑ No ☑ No ☑ No	Operates: ☑ Yes	Pipes leak: Pipes leak: □ No □ Cracked b	☐ Yes ☑ No ☐ Yes ☑ No									
Tubs Showers Toilet: Whirlpool:	Faucet leaks: Faucet leaks: Bowl loose	☐ Yes☐ Yes☐ Yes☐ Yes	☑ No ☑ No ☑ No ☑ No	<i>Operates</i> : □ Yes	Pipes leak: Pipes leak: □ No □ Cracked t □ No	☐ Yes ☑ No ☐ Yes ☑ No powl ☐ Toilet leaks									
Tubs Showers Toilet:	Faucet leaks: Faucet leaks: Bowl loose	 ☐ Yes ☐ Yes ☐ Yes ☐ Yes ☑ Ceram 	☑ No ☑ No ☑ No ☑ No ic/Plastic	Operates: ☐ Yes ☐ Fiberglass	Pipes leak: Pipes leak: □ No □ Cracked t □ No □ Masonite	☐ Yes ☑ No ☐ Yes ☑ No powl ☐ Toilet leaks ☐ Other									
Tubs Showers Toilet: Whirlpool:	Faucet leaks: Faucet leaks: Bowl loose : Condition:	☐ Yes ☐ Yes ☐ Yes ☐ Yes ☐ Yes ☐ Ceram ☑ Satisfa	☑ No ☑ No ☑ No ☑ No ☑ No ic/Plastic	Operates: ☐ Yes☐ Fiberglass☐ Marginal	Pipes leak: Pipes leak: □ No □ Cracked t □ No □ Masonite □ Poor	☐ Yes ☑ No ☐ Yes ☑ No powl ☐ Toilet leaks									
Tubs Showers Toilet: Whirlpool: Shower/Tub area	Faucet leaks: Faucet leaks: Bowl loose : Condition: Caulk/Grouting r	☐ Yes ☐ Yes ☐ Yes ☐ Yes ☐ Yes ☐ Ceram ☑ Satisfa	☑ No ☑ No ☑ No ☑ No ☑ No ic/Plastic actory □ Yes	Operates: □ Yes □ Fiberglass □ Marginal ☑ No	Pipes leak: Pipes leak: No Cracked by No Masonite Poor Where:	☐ Yes ☑ No ☐ Yes ☑ No powl ☐ Toilet leaks ☐ Other									
Tubs Showers Toilet: Whirlpool: Shower/Tub area Drainage:	Faucet leaks: Faucet leaks: Bowl loose : Condition: Caulk/Grouting r ☑ Satisfactory	☐ Yes ☐ Yes ☐ Yes ☐ Yes ☐ Yes ☐ Ceram ☑ Satisfa	☑ No ☑ No ☑ No ☑ No ☑ No ic/Plastic ictory □ Yes □ Margir	Operates: ☐ Yes☐ Fiberglass☐ Marginal☐ No	Pipes leak: Pipes leak: Pipes leak: No Cracked by No Masonite Poor Where: Poor	☐ Yes ☑ No ☐ Yes ☑ No powl ☐ Toilet leaks ☐ Other									
Tubs Showers Toilet: Whirlpool: Shower/Tub area Drainage: Water flow:	Faucet leaks: Faucet leaks: Bowl loose : Condition: Caulk/Grouting r ☑ Satisfactory ☑ Satisfactory	☐ Yes ☐ Yes ☐ Yes ☐ Yes ☐ Yes ☐ Ceram ☑ Satisfa	☑ No ☑ No ☑ No ☑ No ☑ No ic/Plastic ictory □ Yes □ Margir □ Margir	Operates: ☐ Yes ☐ Fiberglass ☐ Marginal ☑ No aal	Pipes leak: Pipes leak: No Cracked by No Masonite Poor Where:	☐ Yes ☑ No ☐ Yes ☑ No powl ☐ Toilet leaks ☐ Other									
Tubs Showers Toilet: Whirlpool: Shower/Tub area Drainage: Water flow: Moisture stains p	Faucet leaks: Faucet leaks: Bowl loose : Condition: Caulk/Grouting r Satisfactory Satisfactory resent: Yes	☐ Yes ☐ Yes ☐ Yes ☐ Yes ☐ Yes ☐ Ceram ☑ Satisfaneeded: ☐ Walls	☑ No ☑ No ☑ No ☑ No ic/Plastic actory □ Yes □ Margir □ Margir	Operates: ☐ Yes ☐ Fiberglass ☐ Marginal ☑ No aal aal gs ☑ No	Pipes leak: Pipes leak: No Cracked b No Masonite Poor Where: Poor	☐ Yes ☑ No ☐ Yes ☑ No cowl ☐ Toilet leaks ☐ Other ☐ Rotted floors									
Tubs Showers Toilet: Whirlpool: Shower/Tub area Drainage: Water flow: Moisture stains p	Faucet leaks: Faucet leaks: Bowl loose Condition: Caulk/Grouting r Satisfactory Satisfactory resent: Yes	☐ Yes ☐ Yes ☐ Yes ☐ Yes ☐ Yes ☐ Ceram ☐ Satisfaneeded: ☐ Walls	☑ No ☑ No ☑ No ☑ No ic/Plastic actory □ Yes □ Margir □ Margir □ Ceiling GFCI protec	Operates: ☐ Yes ☐ Fiberglass ☐ Marginal ☑ No nal nal gs ☑ No cted: ☑ Yes ☐ No	Pipes leak: Pipes leak: Pipes leak: No □ Cracked b No Masonite Poor Where: Poor Poor Poor	☐ Yes ☑ No ☐ Yes ☑ No cowl ☐ Toilet leaks ☐ Other ☐ Rotted floors									
Tubs Showers Toilet: Whirlpool: Shower/Tub area Drainage: Water flow: Moisture stains p	Faucet leaks: Faucet leaks: Bowl loose Condition: Caulk/Grouting r Satisfactory Satisfactory resent: Yes Yes Open ground/rev	☐ Yes ☐ Yes ☐ Yes ☐ Yes ☐ Yes ☐ Ceram ☐ Satisfaneeded: ☐ Walls ☐ No ☐ Overse polari	☑ No ☑ No ☑ No ☑ No ic/Plastic ictory ☐ Yes ☐ Margir ☐ Ceiling GFCI protecty ty within 1	Operates: ☐ Yes ☐ Fiberglass ☐ Marginal ☑ No al al al gs ☑ No cted: ☑ Yes ☐ No meter of water:	Pipes leak: Pipes leak: Pipes leak: No □ Cracked b No Masonite Poor Where: Poor Poor Operates: ☑ Y See ☑ No	☐ Yes ☑ No ☐ Yes ☑ No cowl ☐ Toilet leaks ☐ Other ☐ Rotted floors									
Tubs Showers Toilet: Whirlpool: Shower/Tub area Drainage: Water flow: Moisture stains p Outlets present:	Faucet leaks: Faucet leaks: Bowl loose Condition: Caulk/Grouting r Satisfactory Satisfactory resent: Yes Yes Open ground/rev Potential safety	☐ Yes ☐ Yes ☐ Yes ☐ Yes ☐ Yes ☐ Ceram ☐ Satisfaneeded: ☐ Walls ☐ No ☐ verse polarithazards p	☑ No ☑ No ☑ No ☑ No ic/Plastic ictory ☐ Yes ☐ Margir ☐ Ceiling GFCI protecty ty within 1	Operates: ☐ Yes ☐ Fiberglass ☐ Marginal ☑ No al al al gs ☑ No cted: ☑ Yes ☐ No meter of water: ☐ Yes ☑ No (Se	Pipes leak: Pipes leak: Pipes leak: No □ Cracked b No Masonite Poor Where: Poor Poor Poor	☐ Yes ☑ No ☐ Yes ☑ No cowl ☐ Toilet leaks ☐ Other ☐ Rotted floors									
Tubs Showers Toilet: Whirlpool: Shower/Tub area Drainage: Water flow: Moisture stains p Outlets present: Heat source prese	Faucet leaks: Faucet leaks: Bowl loose Condition: Caulk/Grouting r Satisfactory Satisfactory resent: Yes Yes Open ground/rev Potential safety ent:	☐ Yes ☐ Yes ☐ Yes ☐ Yes ☐ Yes ☐ Ceram ☐ Satisfaneeded: ☐ Walls ☐ No ☐ Gerse polari ☐ hazards p ☐ Yes	☑ No ☑ No ☑ No ☑ No ic/Plastic ictory ☐ Yes ☐ Margir ☐ Ceiling GFCI protecty within 1 iresent:	Operates: ☐ Yes ☐ Fiberglass ☐ Marginal ☑ No all all as ☑ No cted: ☑ Yes ☐ No meter of water: ☐ Yes ☑ No (Se ☐ No	Pipes leak: Pipes leak: Pipes leak: No Cracked by No Masonite Poor Where: Poor Poor Poor Verates: Yes No No Remarks page)	☐ Yes ☑ No ☐ Yes ☑ No Dowl ☐ Toilet leaks ☐ Other ☐ Rotted floors Yes ☐ No									
Tubs Showers Toilet: Whirlpool: Shower/Tub area Drainage: Water flow: Moisture stains p Outlets present: Heat source prese Exhaust fan:	Faucet leaks: Faucet leaks: Bowl loose Condition: Caulk/Grouting r Satisfactory Satisfactory resent: Yes Yes Open ground/rev Potential safety ent: Yes	☐ Yes ☐ Yes ☐ Yes ☐ Yes ☐ Yes ☐ Ceram ☐ Satisfaneeded: ☐ Walls ☐ No ☐ Gerse polari ☐ hazards p ☐ Yes ☐ No ☐ O	☑ No ☑ No ☑ No ☑ No ic/Plastic ictory ☐ Yes ☐ Margir ☐ Ceiling GFCI protecty within 1 iresent:	Operates: ☐ Yes ☐ Fiberglass ☐ Marginal ☑ No all all as ☑ No cted: ☑ Yes ☐ No meter of water: ☐ Yes ☑ No (Se ☐ No ☑ Yes	Pipes leak: Pipes leak: Pipes leak: No Cracked by No Masonite Poor Where: Poor Poor Poor Ves No Remarks page	☐ Yes ☑ No ☐ Yes ☑ No ☐ Own ☐ Toilet leaks ☐ Other ☐ Rotted floors Yes ☐ No									
Tubs Showers Toilet: Whirlpool: Shower/Tub area Drainage: Water flow: Moisture stains p Outlets present: Heat source prese Exhaust fan: Windows:	Faucet leaks: Faucet leaks: Bowl loose Condition: Caulk/Grouting r Satisfactory Satisfactory resent: Yes Yes Open ground/rev Potential safety ent: Yes Yes Satisfactory The safety Satisfactory The safety The safety Satisfactory The safety The	☐ Yes ☐ Yes ☐ Yes ☐ Yes ☐ Yes ☐ Ceram ☐ Satisfaneeded: ☐ Walls ☐ No (verse polaribazards polaribaza	☑ No ☑ No ☑ No ☑ No ic/Plastic ictory ☐ Yes ☐ Margir ☐ Ceiling GFCI protect ty within 1 iresent: ☐ Cracked g	Operates: ☐ Yes ☐ Fiberglass ☐ Marginal ☑ No all all gs ☑ No cted: ☑ Yes ☐ No meter of water: ☐ Yes ☑ No (Se ☐ No ☑ Yes glass ☐ None ☐ Evi	Pipes leak: Pipes leak: Pipes leak: No Cracked by No Cracked by No Masonite Poor Where: Poor Poor Poor Yes Mo No Remarks page) No No Noisidence of leaking institutions.	☐ Yes ☑ No ☐ Yes ☑ No ☐ Yes ☑ No ☐ Other ☐ Rotted floors Yes ☐ No y sulated glass									
Tubs Showers Toilet: Whirlpool: Shower/Tub area Drainage: Water flow: Moisture stains p Outlets present: Heat source prese Exhaust fan:	Faucet leaks: Faucet leaks: Bowl loose Condition: Caulk/Grouting r Satisfactory Satisfactory Satisfactory resent: Yes Yes Open ground/rev Potential safety ent: Yes Sat. Marg.	☐ Yes ☐ Yes ☐ Yes ☐ Yes ☐ Yes ☐ Ceram ☐ Satisfaneeded: ☐ Walls ☐ No (verse polaribazards polaribaza	☑ No ☑ No ☑ No ☑ No ic/Plastic ictory ☐ Yes ☐ Margir ☐ Ceiling GFCI protect ty within 1 iresent: ☐ Cracked g	Operates: ☐ Yes ☐ Fiberglass ☐ Marginal ☑ No all all as ☑ No cted: ☑ Yes ☐ No meter of water: ☐ Yes ☑ No (Se ☐ No ☑ Yes	Pipes leak: Pipes leak: Pipes leak: No Cracked by No Cracked by No Masonite Poor Where: Poor Poor Poor Yes Mo No Remarks page) No No Noisidence of leaking institutions.	☐ Yes ☑ No ☐ Yes ☑ No ☐ Yes ☑ No ☐ Other ☐ Rotted floors Yes ☐ No y sulated glass									

Left side sink was disconnected at the time of the inspection, vendor advised sink will be repaired and functional before closing.

Bath: Second f	loor							
Sinks	Faucet leaks:	☐ Yes	☑ No			Pipes leak:	□ Yes E	☑ No
Showers	Faucet leaks:	☐ Yes	☑ No			Pipes leak:	□ Yes E	
Toilet:	Bowl loose	☐ Yes	☑ No	Operates:	☑ Yes	□ No □ Cracked b	owl 🗆 Toil	let leaks
Shower area:	☑ Ceramic/Plast	ic	☐ Fibergl	ass		☐ Masonite	☐ Other	
	Condition:	☑ Satisfa	ctory	☐ Margina	1	□ Poor	☐ Rotted	floors
	Caulk/Grouting 1		☐ Yes	☑ No		Where:		
Drainage:	☑ Satisfactory		☐ Margin	al		□ Poor		
Water flow:	☑ Satisfactory		☐ Margin	al		□ Poor		
Moisture stains pr	resent:	\square Walls	☐ Ceiling	s 🗹 No				
Outlets present:				ted: Yes		Operates: 🗹 Y	'es □ No	
	Open ground/rev					☐ Yes ☑ No		
	Potential safety	hazards p	resent:	☐ Yes ☑ N	lo (Se	e Remarks page)		
Heat source prese		Yes		□ No				
Exhaust fan:			Operates:	☑ Yes		□ No □ Nois	•	
Door:	\square Sat. \square Marg.	□ Poor □	☐ Holes ☐	Does not late	ch □ H	Iardware broken □	l None	
General Comm	ents							
noted.	-	athroom an	d its compo	onents were f	ound to	be in satisfactory co	ndition exc	cept as
Bath: Main floo	r							
Sinks	Faucet leaks:	☐ Yes	☑ No			Pipes leak:	☐ Yes E	
Toilet:	Bowl loose	☐ Yes	☑ No		☑ Yes	☐ No ☐ Cracked b	owl 🗆 Toil	let leaks
Drainage:	☑ Satisfactory		☐ Margin			□ Poor		
Water flow:	☑ Satisfactory	_	☐ Margin			□ Poor		
Moisture stains p		□ Walls	☐ Ceiling		_		_	_
Outlets present:	☑ Yes □ No	GFCI pro			□ No	Operates:	☑ Yes	□ No
	Open ground/rev				□ Yes	☑ No		
	Potential safety		resent:		☑ No	(See Remarks pag	ge)	
Heat source prese		☑ Yes	_	□ No				
Exhaust fan:			Operates:	☑ Yes		□ No □ Nois	•	
Windows:	ĭ Sat. ☐ Marg.	⊔ Poor L		giass ⊔ None	2 H.V.10	dence of leaking inst	uiated glass	,
D			¬ тт 1)
Door:		□ Poor □	☐ Holes ☐			Iardware broken □		

At the time of the inspection, the bathroom and its components were found to be in satisfactory condition except as noted.

INTERIOR ROOMS

MASIER BEL						
Location: Seco	and floor					
Walls & Ceiling:	✓ Satisfactory	☐ Marginal		□ Poor	☐ Typical Cracks	☐ Holes
	Moisture stains:	☐ Yes		☑ No		
Flooring:	☑ Satisfactory	☐ Marginal		□ Poor	☐ Squeaks	\square Slopes
Ceiling fan:	☑ N/A	□ Satisfactory		☐ Marginal	□ Poor	
Electrical:	Switches: ✓ Yes ✓		☑ Yes		Operates:	
	Open ground/reverse po		☐ Safet	y Hazard	☑ No ☐ Cove	ers missing
Heat source prese		t visible				
Windows:	☑ Sat. ☐ Marg. ☐ Poo					SS
Door:	☑ Sat. ☐ Marg. ☐ Poo					
Closet Doors:	☑ Sat. ☐ Marg. ☐ Poo	or \square holes \square wilss	sing 🗀 i	racks broken	□ None	
General Comm	ients:					
At the time of the	e inspection the room was	s found to be in over	rall satisfa	actory condition	on.	
BEDROOM #2						
Location: Seco						
Walls & Ceiling:		☐ Marginal		□ Poor	☐ Typical Cracks	☐ Holes
	Moisture stains:	□ Yes		☑ No		П ст
Flooring:	☑ Satisfactory	☐ Marginal		□ Poor	□ Squeaks	☐ Slopes
Ceiling fan:	☑ N/A	☐ Satisfactory	7 1 7	☐ Marginal	□ Poor	
Electrical:	Switches: ✓ Yes ✓		✓ Yes		Operates: ✓ Yes	
Hoot course mass	Open ground/reverse poent: ☑ Yes ☐ Not	larity: ☐ Yes t visible	□ Salei	y Hazard	☑ No ☐ Cove	ers missing
Heat source prese Windows:	ent:		□ Nona l	□ Evidoneo of	looking insulated alo	66
Door:	☑ Sat. ☐ Marg. ☐ Pool					88
Closet Doors:	✓ Sat. ☐ Marg. ☐ Pool					
		or — Holes — Miss	,,,,,	rucks broken		
General Comm	ients:					
A	e e e	6 1 1	11 6			
At the time of the	e inspection the room was	s found to be in over	rall satisfa	actory condition	on.	
DEDDOOM #	9					
BEDROOM #3						
Location: Seco		□ M		□ D	П.т	□ II.1
Walls & Ceiling:		☐ Marginal		□ Poor	☐ Typical Cracks	☐ Holes
T1 '	Moisture stains:	□ Yes		☑ No		□ G1
Flooring:	☑ Satisfactory	☐ Marginal		□ Poor	□ Squeaks	☐ Slopes
Ceiling fan:	☑ N/A	☐ Satisfactory		☐ Marginal	□ Poor	
Electrical:	Switches: ✓ Yes ✓		✓ Yes	□No	Operates: ✓ Yes	
TT	Open ground/reverse po	•	⊔ Safet	y Hazard	☑ No ☐ Cove	ers missing
Heat source prese		t visible	□ N	□ Desidence :	floolsing is suleted 1.1	200
Windows:	☑ Sat. ☐ Marg. ☐ Poo					188
Door: Closet Doors:	☑ Sat. ☐ Marg. ☐ Poo					
	☑ Sat. ☐ Marg. ☐ Poo	Ji □ Hoies □ Mis	sing 🗀 l	Tacks broken	□ Nolle	
General Comm	ents:					

BEDROOM #4	1						
Location: Seco	nd floor						
Walls & Ceiling:	•	☐ Marginal		□ Poor	☐ Typical	Cracks	☐ Holes
	Moisture stains:	☐ Yes		☑ No			
Flooring:	☑ Satisfactory	☐ Marginal		□ Poor	☐ Squeaks		\square Slopes
Ceiling fan:	☑ N/A	□ Satisfactory		☐ Marginal		□ Poor	
Electrical:	Switches: \square Yes \square N		✓ Yes		Operates:	☑ Yes	
	Open ground/reverse pola	•	☐ Safet	y Hazard	☑ No	□ Cove	ers missing
Heat source prese			_	_			
Windows:	☑ Sat. ☐ Marg. ☐ Poor						ass
Door:	☑ Sat. ☐ Marg. ☐ Poor					None	
Closet Doors:	☑ Sat. ☐ Marg. ☐ Poor	r □ Holes □ Mis	sing 🗆 T	racks broken	□ None		
General Comm	ents:						
DEN / OFFICE	inspection the room was	round to be in over	an sausi	ectory condition	11.		
Location: Seco							
Walls & Ceiling:		☐ Marginal		□ Poor	☐ Typical	Cracks	☐ Holes
<i>8</i> ,	Moisture stains:	□ Yes		☑ No	71		
Flooring:	☑ Satisfactory	☐ Marginal		□ Poor	☐ Squeaks		☐ Slopes
Ceiling fan:	☑ N/A	☐ Satisfactory		☐ Marginal	•	□ Poor	•
Electrical:	Switches: ✓ Yes ✓ N	Vo Outlets:	✓ Yes	□ No	Operates:	✓ Yes	□ No
	Open ground/reverse pola	arity: 🗆 Yes	☐ Safet	y Hazard	☑ No	□ Cove	ers missing
Heat source prese	ent:	visible					
Windows:	☑ Sat. ☐ Marg. ☐ Poor	□ Cracked glass	\square None	☐ Evidence of	f leaking inst	ulated gla	ass
Door:	☑ Sat. ☐ Marg. ☐ Poor	· □ Holes □Does	not latch	☐ Hardware	broken \square	None	
General Comm	ents:						

LIVING ROO	M			
Location: First	floor			
Walls & Ceiling:	☑ Satisfactory	☐ Marginal	☐ Poor	☐ Typical Cracks ☐ Holes
	Moisture stains:	□ Yes	☑ No	
Flooring:	☑ Satisfactory	☐ Marginal	□ Poor	☐ Squeaks ☐ Slopes
Ceiling fan:	☑ N/A	□ Satisfactory	☐ Marginal	□ Poor
Electrical:	Switches: ✓ Yes ☐	No Outlets:	☑ Yes □ No	<i>Operates</i> : ☑ Yes □ No
	Open ground/reverse po	olarity: Yes	☐ Safety Hazard	☑ No ☐ Covers missing
Heat source pres				
Windows:	☑ Sat. ☐ Marg. ☐ Po			
Door:	☐ Sat. ☐ Marg. ☐ Po	or 🗆 Holes 🗆 Doe	s not latch 🛮 Hardwar	re broken 🗹 None
General Comn	nents:			
At the time of the	e inspection the room was	s found to be in over	rall satisfactory condition	on.
	•		•	
DINING ROO	M			
Location: First	floor			
Walls & Ceiling:		☐ Marginal	☐ Poor	☐ Typical Cracks ☐ Holes
8	Moisture stains:	□ Yes	☑ No	71
Flooring:	☑ Satisfactory	☐ Marginal	□ Poor	☐ Squeaks ☐ Slopes
Ceiling fan:	☑ N/A	☐ Satisfactory	☐ Marginal	□ Poor
Electrical:	Switches: ✓ Yes ☐	•	☑ Yes □ No	<i>Operates</i> : ☑ Yes □ No
	Open ground/reverse po	olarity: Yes	☐ Safety Hazard	☑ No ☐ Covers missing
Heat source pres	ent: Yes □ Not vis	sible	·	C
Windows:	☑ Sat. ☐ Marg. ☐ Po	or Cracked glass	s Evidence of leakin	g insulated glass
Door:	□ Sat. □ Marg. □ Po	or 🗆 Holes 🗖 Doo	es not latch 🏻 Hardwa	re broken 🗹 None
General Comn	nents:			
		1		
At the time of the	e inspection the room was	s found to be in over	rall satisfactory condition	on.
	F	,		
EATING ARE	A			
Location: First				
Walls & Ceiling:		□ Marginal	□ Poor	☐ Typical Cracks ☐ Holes
wans & coming.	Moisture stains:	□ Yes	☑ No	= Typical Clacks = Tioles
Flooring:	✓ Satisfactory	☐ Marginal	□ Poor	☐ Squeaks ☐ Slopes
Ceiling fan:	✓ N/A	☐ Satisfactory	☐ Marginal	□ Poor
Electrical:		No Outlets:	✓ Yes □ No	Operates: ☑ Yes ☐ No
	Open ground/reverse po		☐ Safety Hazard	✓ No ☐ Covers missing
Heat source pres				
Windows:	□ Sat. □ Marg. □ Po		s □ Evidence of leakin	g insulated glass
Door:	☑ Sat. ☐ Marg. ☐ Po			
Conord Com	nonto			
General Comn	ICI ILS.	l		

FAMILY ROOM

Location: First	floor									
Walls & Ceiling:	☑ Satisfactor	ry	_	arginal		□ Poor	☐ Typical Cracks		☐ Holes	
	Moisture stair	ns:	□Y€	es		☑ No				
Flooring:	☑ Satisfactor	ry	\square M	arginal		□ Poor	☐ Squeaks		☐ Slopes	
Ceiling fan:	☑ N/A		□ Sa	tisfactory		☐ Marginal		□ Poor		
Electrical:	Switches: 5	✓ Yes [] No	Outlets:	✓ Yes	□ No	Operates:	✓ Yes	□ No	
	Open ground	/reverse p	olarity:	rity: □Yes □ Safety Hazard			☑ No	☐ Cove	rs missing	
Heat source prese	ent: 🗹 Yes	□ Not •	isible							
Windows:	☑ Sat. □ M	Iarg. 🗆 F	oor \square C	racked glass	s □ Evid	ence of leaking	g insulated gl	lass		
Door: □ Sat. □ Marg. □ Poor □ Holes □ Does not latch □ Hardware broken ☑ None										
General Comm	ents:									_

WINDOWS / FIREPLACES / ATTIC

		_					
Interior Windows/Glass							
General condition:	☑ Satisfactor			□ Poor	☐ Painted shut		
☐ Hardware missing		mpound needed		U	Broken counter-balance mech.		
☐ Surface deterioration:	(See Remark	s page)	☑ Represent		er of windows operated		
Evidence of leaking insula			No	☐ Not determine	nable \square N/A		
Safety glazing:	☑ N/A	☐ Safety issue		Where:			
Security bars present:	□ Yes	☑ No □	Not tested	☐ Test release	mechanism before moving in		
Fireplace		□None	Location(s)	: Family room			
☑ Gas	□ Wood	□ Wood burn	er stove (S	ee Remarks pa	ge)		
☐ Masonry insert	☐ Metal inser	rt □ Me	tal	☐ Electric			
☐ Blower built-in	Operates:			☐ Damper ope	rates \square Damper missing		
☐ Open joints or cracks in	firebrick should	be sealed			ed panels damaged/worn		
Hearth: Satisfactory:	☑ Yes	□ No			Mantle: ✓ Satisfactory Loose		
☐ Recommend having flu	e cleaned and	re-examined		☐ Vent less	☑ Direct Vent		
Stairs		☑ Satisfactor	y	☐ Marginal	□ Poor □ None		
Handrail:	☑ Satisfactor	y □ Marg	inal	□ Poor	☐ Safety Hazard		
Risers/Treads:	☑ Satisfactor	y □ Marg	inal	□ Poor	☐ Risers/treads uneven		
Smoke/CO Detectors		(See Remark	s page)				
Present: Yes No Note: Working smoke detectors are required on all levels of a home. Working CO detectors are required on all levels of a home with sleeping areas. Battery operated detectors should be tested monthly and batteries changed semi annually. Most battery operated units should be replaced every 5 yrs and most hardwired units replaced every 10 yrs (see manufactures recommendations).							
Attic							
Access: Access panel A	ccess Location:	Bedroom closet	Inspe	cted from: Acce	ess panel		
Flooring: \square Com		☐ Partial		✓ None			
Insulation: Type: Loose		Average thickn	ess: Over		R Rating: R60		
Installe				□ Walls _	□ Not Visible		
Vent fans: ☐ Pres		tested \square The	ermostat co	ntrolled	ety Hazard		
Ventilation: Satisfac	•						
	n trusses						
Roof sheathing: Plywoo							
Roof Sheathing Condition:							
	☐ Yes ☑ No	Outside: MY	es ⊔ No	☐ Not visible	☐ N/A (See Remarks page)		
Chimney chase:	.d. 🗆 V	ZINa D.C.		. 11			
Structural problems observe			comments	s below			
Vapour barriers: ☑ Not		☐ Improperly i		maulta naas)			
☐ Kraf Electrical: ☐ Ope	n junction box(☐ Plastic es) ☐ Har	(See Re i ndyman wir	marks page) ring	☐ Visible knob-and-tube		
General Comments							

Trusses showed no major defects or damage at the time of inspection. Roof sheathing, examined from the attic, showed no major defects or moisture damage. Gas to fireplace was shut off and could not be tested.

BASEMENT

(See Remarks page)

(See Remarks page)								
Stairs								
Condition:	☑ Satisfactory	y	☐ Marginal	□ Poor	☐ Safety Hazard			
Handrail: ☑ Yes	□ No Cone	dition:	☑ Satisfactory	☐ Marginal	□ Poor			
Headway over stairs:	☑ Satisfactory	y	☐ Marginal	□ Poor				
Under carriage:	☑ Satisfactory	y	☐ Marginal	□ Poor	☐ Not visible			
Foundation								
Wall Material:	Poured Concre	ete						
Condition:	Satisfactory							
Foundation Cracks:	☑ Yes ☐ None Visible Visible from: ☑ Exterior ☐ Interior							
Movement apparent:	□ Yes ☑ No							
Partially/Covered walls:	☑ Yes □ No							
	Condition re	ported :	above reflects visil	ole portion only				
		,		, or				
Floor			(See vapour bar	rier remarks)				
Material:	Concrete							
Condition:	Satisfactory							
Seismic Bolts			Not applicable					
Basement Drainage								
Indication of moisture:	No							
Sump Pump:	No Sump Pump Operates: Not applicable							
Floor drain(s) present:	Yes	•						
Drain Tile (See Remarks	page)	□ P:	almer valve present	□ Not Visible	(See Remarks page)			
Girders (1), Columns (2)		\square N		_				
	☑ Steel		□ Wood	□ Block	☐ Concrete ☐ Not visible			
Condition:	✓ Satisfactory	y	☐ Marginal	□ Poor	☐ Stained/rusted			
Joists /Trusses								
☑ Joist ☐ Trusses	☑ I-Joist		☐ Steel	☑ Wood	□Concrete □ Not visible			
	□ 2x6		☑ 2x8	□ 2x10	$\square 2x12$			
Sub Floor								
	☐ Indication of	of moist	ure stains/rotting					
	** Areas a	round s	hower stalls, etc., as	s viewed from bas	sement or crawl space			
General Comments								

Foundation appeared to be in overall satisfactory condition. Foundation walls were covered/partially covered with paneling/drywall/insulation and were not visible. No representation can be made to the conditions of the covered/partially covered walls. Floor appeared to be in overall satisfactory condition. No active seepage visible at the time of the inspection. No representation can be made to future leaking of the basement walls.

PLUMBING

Water Service		Shut off location: Basement				
Water entry piping: Plastic Water		lines: Copper and F	Plastic			
711 8		solder joints):	☐ Yes ☑ No	☐ Service entry	☐ Unknown	
	Water flow:	☑ Satisfactory	□ Poor	Cross connection:	□ Yes □ No	
	Water pressure:	•		re 80 psi (Needs evaluation)		
	Pipes: Corroc			ssimilar metal		
Drain/waste/vent pipe:	•	C		Č		
1 1	Condition:	☑ Satisfactory	☐ Marginal	□ Poor	☐ Not visible	
	Waste discharge:	☑ Satisfactory	☐ Slow drain			
Gas Lines		☐ Not visible	☐ Shutoff miss	sing		
	☐ Copper	☐ Brass	☑ Black iron	☐ Stainless steel	\square CSST	
Water Heater					-	
Brand name: GSW						
Energy Source: Gas	Approx. age:3	3 yrs		Capacity: 50 gallo	n	
Rental Unit: Yes		Seismic restraints r	needed: ☑ N/A □	l Yes □ No		
Relief valve:	☑ Yes □ No	Extension pr	oper: ☑ Yes	□ No □ Missi	ng	
Vent pipe:	□ N/A ☑ Satisf	actory Improper	pitch □ Rusted	☐ Safety Hazard		
Water Softener		(Unit not evaluat	ted)			
	□Yes ☑ No	Plumbing hoo	oked up: ☐ Yes	□No		
General Comments						

Overall the plumbing system, faucets, water pressure and drain rates were found to be in satisfactory condition at the time of the inspections, unless otherwise noted.

HEATING SYSTEM

Fuel Shutoff for Building		Main fuel s	hutoff location:	Outside	at gas meter		
Forced Air Syst	em	☑ Central	Unit	□ Wall F		☐ Floor Furnace	
	Brand name: Le	nnox			Approximate age: 1 to 3 yrs		
Energy source:	gy source: Gas Furnace Efficiency:			y			
Hot air systems:	Direct drive						
Heat exchanger:	Sealed unit, not visible	View is ex	tremely limited	d - See R	emarks page a	about options	
Distribution:	Metal Ducts	Flue pipin	g: Plastic				
Filter: Standard	Filter Condition: Sa	tisfactory					
Operated:	When turned on b	y thermostat	: ☑ Fired		☐ Did not fire		
Operation:	Satisfactory:	Yes □ No	☐ Recommend	HVAC t	echnician exam	ine □ Before closing	
Controls:	☐ Disconnect		✓ Normal open	rating and	d safety control	s observed	
Heat pump:	☐ Aux. Elec.	☐ Aux. Gas	☐ Aux. geothe	rmal	☑ N/A		
	Emergency heat t	ested:	□ Yes □	l No	☑ N/A		
Others		☑ N/A					
	☐ Electric basebo	oard	☐ Radiant ceilir	ng cable	☐ Gas space l	neater	
	☐ Radiant in floor	heating	☐ Wood burnii	ng stove	(See Remarks	s page)	
General Comme	ents						

Furnace was in normal working order at the time of the inspection. Heat exchanger had limited visibility due to its high-efficiency design. Flue was drafting properly at the time of the inspection. Filter should be changed /cleaned on regular bases.

COOLING SYSTEM

System Components		□ None			Approximate a	ge: 1 to 3 yrs
Energy source: Electric						
Operated: No	Operation: Not of	perated				
Refrigerant lines:	☐ Leak	☐ Damag	ged	☐ Insul	ation missing	✓ Satisfactory
Through wall unit(s):	☑ N/A	Operated:	☐ Yes	□ No	☐ Satisfactory	☐ Needs service
General Comments						
A/C was not operated d	ue to the outside te	mperature b	eing too col	d		
		ELE (CTRIC	CAL		
Main Panel		Location	n: Basemen	t		
	Amps: 100 amps		Volts:120/	/240 volts	s Panel Type: Brea	akers
Appears grounded:	☑ Yes ☐ No	GFCI	present:	☐ Yes	☑ No Operates:	\square Yes \square No
Main Wire:	Not visible					
Branch Wire:	Copper					
	☑ Romex	☐ BX cal		☐ Condu		☐ Knob & tube
					☐ Federal Pacific pa	anel (see Remarks)
	☐ Multiple tapping				y Hazard	
	✓ Arc fault prese		Operates:		Yes □ No □ N/A	(see Remarks)
	☐ Panel not acces	ssible	□ Not eva	ıluated l	Reason:	
Electrical Fixtures						
A representative numbe	r of installed lighti	ng fixtures,	switches, an	d recepta	acles located inside the	house, garage, and
exterior walls were teste	ed and found to be:			_		
	☑ Satisfactory	☐ Margir	nal	□ Poor		
	☐ Open grounds	☐ Revers	e polarity	☐ GFCIs	not operating Ungre	ounded 3-prong outlets
☐ Solid conductor aluminum branch wiring circuits (See Remarks page)						
	☐ Recommend a	licensed ele	ectrician ev	aluate th	ne service	
General Comments:						
John John Hiller						

Panel size appeared to be compatible to service size. Branch breaker distribution appeared normal. No signs of overheating were evident at the time of the inspection. Outlets were randomly tested and had correct polarity, except as noted. There is a gap in the brick around the main power feed wires from the exterior of the home, recommend sealing this gap accordingly.

PHOTOS



Pic. 1: Front view



Pic. 2: Gap around main power line should be sealed



Pic. 3: AC unit



Pic. 4: Back view



Pic. 5: Garage



Pic. 6: Garage



Pic. 7: Attic




Pic. 8: Attic



Pic. 9: Master bedroom



Pic. 10: Master bath



Pic. 11: Master bath



Pic. 12: Bed 2



Pic. 13: Joint ensuite




Pic. 14: Joint ensuite



Pic. 15: Left side sink not functional –




Pic. 16: Bed 3



Pic. 17: Bed 4



Pic. 18: 2nd floor bath



Pic. 19: Den / Office



Pic. 20: Living room



Pic. 21: Dining room



Pic. 22: Family room



Pic. 23: Eating area



Pic. 24: Kitchen



Pic. 25: Kitchen



Pic. 26: Kitchen



Pic. 27: Kitchen



Pic. 28: Powder room



Pic. 29: Laundry



Pic. 30: Unfinished basement



Pic. 31: Water main



Pic. 32: Rental hot water tank



Pic. 33: Gas furance



Pic. 34: HRV system



Pic. 35: 100 amp breaker panel

GENERAL REMARKS

List below are general remarks about the different areas and components of a home. These remarks are for general information purposes only and some of the information provided may not be specific to the home inspected.

GROUNDS REMARKS

Service Walks/Driveways

Spalling concrete cannot be patched with concrete because the new will not bond with the old. Water will freeze between the two layers, or the concrete will break up from movement or wear. Replacement of the damaged section is recommended. Walks or driveways that are close to the property should be properly pitched away to direct water away from the foundation. Asphalt driveways should be kept sealed and larger cracks filled so as to prevent damage from frost.

Patios that have settled towards the structure should be mudjacked or replaced to assure proper pitch. Improperly pitched patios are one source of wet basements.

Exterior Wood Surfaces

All surfaces of untreated wood need regular applications of paint or special chemicals to resist damage. Porch or deck columns and fence posts which are buried in the ground and made of untreated wood will become damaged within a year or two.

Decks should always be nailed with galvanized or aluminium nails. Decks that are not painted or stained should be treated with a water sealer.

Grading and Drainage

Any system of grading or landscaping that creates positive drainage (moving water away from the foundation walls) will help to keep a basement dry. Where negative grade exists and additional backfill is suggested, it may require digging out around the property to get a proper pitch. Dirt shall be approximately 15 cm below the bottom sill and should not touch wood surfaces.

Flower beds, loose mulched areas, railroad ties and other such landscaping items close to the foundation trap moisture and contribute to wet basements. To establish a positive grade, a proper slope away from the house is 2.5 cm per meter for approximately 1.5 to 2 meters. Recommend ground cover planting or grass to foundation.

Roof and Surface Water Control

Roof and surface water must be controlled to maintain a dry basement. This means keeping gutters cleaned out and aligned, extending downspouts, installing splash blocks, and building up the grade so that roof and surface water is diverted away from the building.

Window Wells

The amount of water which enters a window well from falling rain is generally slight, but water will accumulate in window wells if the yard is improperly graded. Plastic window well covers are useful in keeping out leaves and debris.

Retaining Walls

Retaining walls deteriorate because of excessive pressure build-up behind them, generally due to water accumulation. Often, conditions can be improved by excavating a trench behind the retaining wall and filling it with coarse gravel. Drain holes through the wall will then be able to relieve the water pressure.

Retaining walls sometime suffer from tree root pressure or from general movement of topsoil down the slope. Normally, these conditions require rebuilding the retaining wall.

Railings

It is recommended that railings be installed for any stairway over 3 steps and porches over 75 cm for safety reasons. Balusters for porches, balconies, and stairs should be close enough to assure children cannot squeeze through.

ROOF COVERING REMARKS

Valleys & Flashings

Valleys and flashings that are covered with shingles and/or tar or any other material are considered not visible and are not part of the inspection.

Stone Roofs - Coverings

This type of covering on a pitched roof requires ongoing annual maintenance. We recommend that a roofing contractor evaluate this type of roof. Infra-red photography is best used to determine areas of potential leaks.

Flat Roofs

Flat roofs are very vulnerable to leaking. It is very important to maintain proper drainage to prevent ponding of water. We recommend that a roofing contractor evaluate this type of roof.

ROOF TYPE	LIFE EXPECTANCY	SPECIAL REMARKS
Asphalt Shingles	15-20 years	Used on nearly 80% of all residential roofs; requires little maintenance
Asphalt Multi-Thickness Shingles*	20-30 years	Heavier and more durable than regular asphalt shingles
Asphalt Interlocking Shingles*	15-25 years	Especially good in high-wind areas
Asphalt Rolls	10 years	Used on low slope roofs
Built-up Roofing	10-20 years	Used on low slope roofs; 2 to 3 times as costly as asphalt shingles
Wood Shingles*	10-40 years ¹	Treat with preservative every 5 years to prevent decay
Clay Tiles* Cement Tiles*	20 + years 20 + years	Durable, fireproof, but not watertight, requiring a good subsurface base
Slate Shingles*	30-100 years ²	Extremely durable, but brittle and expensive
Asbestos Cement Shingles*	30-75 years	Durable, but brittle and difficult to repair
Metal Roofing	15-40 + years	Comes in sheets & shingles; should be well grounded for protection from lightning; certain metals must be painted
Single Ply Membrane	15-25 years (mfgr's claim)	New material; not yet passed test of time

Roof covering should be visually checked in spring and fall for any visible missing shingles, damaged coverings or other defects. Before re-roofing, the underside of the roof structure and roof sheathing should be inspected to determine that the roof structure can support the additional weight of the shingles.

Wood shakes and shingles will vary in aging, due to quality of the material, installation, maintenance, and surrounding shade trees. Ventilation and drying of the wood material is critical in extending the life expectancy of the wood. Commercial preservatives are available on the market, which could be applied to wood to impede deterioration.

^{*} Not recommended for use on low slope roof 1 Depending on local conditions and proper installation

² Depending on quality of slate

CHIMNEY / GUTTERS / SIDING / TRIM REMARKS

Chimneys

Chimneys built of masonry will eventually need tuck pointing. A cracked chimney top that allows water and carbonic acid to get behind the surface brick/stone will accelerate the deterioration. Moisture will also deteriorate the clay flue liner. Periodic chimney cleaning will keep you apprised of the chimney's condition. The flashing around the chimney may need resealing and should be inspected every year or two. Fireplace chimneys should be inspected and evaluated by a chimney professional before using. Chimneys must be adequate height for proper drafting. Spark arrestors are recommended for wood burning chimney and chimney caps for fossil fuels

Unlined Chimney - should be re-evaluated by a chimney technician.

Have flue cleaned and re-evaluated. The flue lining is covered with soot or creosote and no representation can be made as to the condition.

NOT EVALUATED- The flue was not evaluated due to inaccessibility such as roof pitch, cap, cleanout not accessible, etc.

Cricket Flashing

Small, sloped structure made of metal and designed to drain moisture away from a chimney. Crickets are usually placed at the back of a chimney.

Gutters and Downspouts

This is an extremely important element in basement dampness control. Keep gutters clean and downspout extensions in place (1.25 meters or more). Paint the inside of galvanized gutters, which will extend the life. Shortly after a rain or thaw in winter, look for leaks at seams in the gutters. These can be re-caulked before they cause damage to fascia or soffit boards. If no gutters exist, it is recommended that they be added.

Siding

Wood siding should not come in contact with the ground. The moisture will cause rotting to take place and can attract carpenter ants.

EIFS - This type of siding has experienced serious problems and requires a certified EIFS inspector to determine condition.

Brick and stone veneer must be monitored for loose or missing mortar. Some brick and stone are susceptible to spalling. This can be caused when moisture is trapped and a freeze/thaw situation occurs. There are products on the market that can be used to seal out the moisture. This holds true for brick and stone chimneys also.

Metal sidings will dent and scratch. Oxidation is a normal reaction in aluminum. There are good cleaners on the market and it is recommended that they be used occasionally. Metal siding can be painted.

Doors and Windows

These can waste an enormous amount of energy. Maintain the caulking around the frames on the exterior. Check for drafts in the winter and improve the worst offenders first. Windows that have leaky storm windows will usually have a lot of sweating. Likewise, well-sealed storms that sweat indicate a leaky window. It is the tighter unit that will sweat (unless the home has excess humidity to begin with.)

Wood that exhibits blistering or peeling paint should be examined for possible moisture sources: roof leaks, bad gutters, interior moisture from baths or laundry or from a poorly vented crawl space. Some paint problems have no logical explanation, but many are a symptom of an underlying problem. A freshly painted house may mask these symptoms, but after you have lived in the home for a year or two, look for localized paint blistering (peeling). It may be a clue.

New glazing will last longer if the raw wood is treated with boiled linseed oil prior to glazing. It prevents the wood from drawing the moisture out of the new glazing.

Caulking

Many different types of caulk are available on the market today. Check with a paint or hardware store for the kind of application you need.

EXTERIOR / ELECTRICAL / AC / GARAGE REMARKS

Exterior Doors

The exposed side of wood exterior doors needs to be painted or stained and varnished to prevent discolouring and delamination. Weather-stripping is a must to prevent drafts.

Electrical

Overhead wires from the mast to the main panel that are exposed to the weather may fray and crack. If this occurs, wires should be replaced by a licensed electrician.

Any outdoor overhead service conductor wires should have adequate clearance above the ground (3 meters) and from balcony and windows (1 meter), for safety reasons.

Underground system - Some exterior boxes that are at ground level have a grade line on them. You should insure that the grade remains below this line to prevent moisture from entering the main panel.

Overhead Door Openers

We recommend that a separate electrical outlet be provided. Openers that do not have a safety reverse are considered a safety hazard. Small children and pets are especially vulnerable. We recommend the operating switches be set high enough so children cannot reach them. If an electric sensor is present, it should be tested occasionally to ensure it is working.

Garage Sill Plates

Sill plates within the garage should be elevated or treated lumber should be used. If this is not the case, try to direct water away to prevent rotting.

A/C Compressors

They should not become overgrown with foliage. Clearance requirements vary, but 60 cm on all sides should be considered minimal with up to 2 meters of air discharge desirable. If a clothes dryer vent is within five to ten feet, either relocate the vent or do not run when the A/C is running. The lint will quickly reduce the efficiency of the A/C unit.

Burners

Any appliance such as a water heater, furnace, etc. should have the flame a minimum of 45 cm above the floor. Any open flame less than 45 cm from the floor is a potential safety hazard. The appliance should also be protected from vehicle damage.

KITCHEN / LAUNDRY / UTILITY ROOM REMARKS

Plaster on Wood Lath

Plaster on wood lath is an old technique and is no longer in general use. Wood lath shrinks with time and the nails rust and loosen. As a result, the plaster may become fragile and caution is needed in working with this type of plastering system. Sagging ceilings are best repaired by laminating drywall over the existing plaster and screwing it to the ceiling joists.

Plaster on Gypsum Lath (Rock Lath)

Plaster on gypsum lath will sometimes show the seams of the 40 cm wide gypsum lath, but this does not indicate a structural fault. The scalloping appearance can be levelled with drywall joint compound and fibreglass mesh joint tape or drywall can be laminated over the existing plaster on the ceiling.

Wood Flooring

Always attempt to clean wood floors first before making the decision to refinish the floor. Wax removers and other mild stripping agents plus a good waxing and buffing will usually produce satisfactory results. Mild bleaching agents help remove deep stains. Sanding removes some of the wood in the floor and can usually be done safely only once or twice in the life of the floor.

Nail Pops

Drywall nail pops are due to normal expansion and contraction of the wood members to which the drywall is nailed, and are usually of no structural significance.

Carpeting

Where carpeting has been installed, the materials and condition of the floor underneath cannot be determined.

Appliances

Dishwashers are tested to see if the motor operates and water sprays properly (full cycles are not run). Stoves are tested to see that burners are working and oven and broiler get hot. Timer and controls are not tested. Refrigerators are not tested.

No representation is made to continued life expectancy of any appliance.

Asbestos and Other Hazards

Asbestos fibres in some form are present in many homes, but are often not visible and cannot be identified without testing.

If there is reason to suspect that asbestos may be present and if it is of particular concern, a sample of the material in question may be removed and analyzed in a laboratory. *However, detecting or inspecting for the presence or absence of asbestos is not a part of our inspection.*

Also excluded from this inspection and report are the possible presence of, or danger from, radon gas, lead-based paint, urea formaldehyde, toxic or flammable chemicals and all other similar or potentially harmful substances and environmental hazards.

Windows

A representative number of windows are inspected.

BATHROOM REMARKS

Stall Shower

The metal shower pan in a stall shower has a potential or probable life of 10-20 years depending on quality of the pan installed. Although a visible inspection is made to determine whether a shower pan is currently leaking, it cannot be stated with certainty that no defect is present or that one may not soon develop. Shower pan leaks often do not show except when the shower is in actual use.

Ceramic Tile

Bathroom tile installed in a mortar bed is excellent. It is still necessary to keep the joint between the tile and the tub/shower caulked or sealed to prevent water spillage from leaking through and damaging the ceilings below.

Ceramic tile is often installed in mastic. It is important to keep the tile caulked or water will seep behind the tile and cause deterioration in the wallboard. Special attention should be paid to the area around faucets and other tile penetrations.

Exhaust Fans

Bathrooms with a shower should have exhaust fans where possible. This helps to remove excess moisture from the room, preventing damage to the ceiling and walls and wood finishes. The exhaust fan should not be vented into the attic. The proper way to vent the fans is to the outside. Running the vent pipe horizontally and venting into a gable end or soffit is preferred. Running the vent pipe vertically through the roof may cause condensation to run down the vent pipe, rusting the fan and damaging the wallboard. Insulating the vent pipe in the attic will help to reduce this problem.

SLOW DRAINS on sinks, tubs, and showers are usually due to build-up of hair and soap scum. Most sink pop-ups can be easily removed for cleaning. Some tubs have a spring attached to the closing lever that acts as a catch for hair. It may require removing a couple of screws to disassemble. If you cannot mechanically remove the obstruction, be kind to your pipes. Don't use a caustic cleaner. There are several bacteria drain cleaners available. They are available at hardware stores in areas where septic tanks are used. These drain cleaners take a little longer to work, but are safe for you and your pipes.

Safety Hazards

Typical safety hazards found in bathrooms are open grounds or reverse polarity by water. Replacing these outlets with G.F.C.I.'s are recommended. (See Electrical section)

Whirlpool Tubs

This relates to interior tubs hooked up to interior plumbing. Where possible, the motor will be operated to see that the jets are working. Hot tubs and spas are not inspected.

ROOMS (INTERIOR) REMARKS

Door Stops

All swinging doors should be checked for door stops. Broken or missing door stops can result in door knobs breaking through drywall or plaster.

Closet Guides

Sliding closet doors should be checked to see that closet guides are in place. Missing or broken closet guides can cause scratches and damage to doors.

Cold Air Returns

Bedrooms that do not have cold air returns in them should have a 1.75 cm gap under the doors to allow cold air to be drawn into the hall return.

AN INSPECTION VERSUS A WARRANTY

A home inspection is just what the name indicates, an inspection of a home...usually a home that is being purchased. The purpose of the inspection is to determine the condition of the various systems and structures of the home. While an inspection performed by a competent inspection firm will determine the condition of the major components of the home, no inspection will pick up every minute latent defect. The inspector's ability to find all defects is limited by access to various parts of the property, lack of information about the property and many other factors. A good inspector will do his or her level best to determine the condition of the home and to report it accurately. The report that is issued is an opinion as to the condition of the home. This opinion is arrived at by the best technical methods available to the home inspection industry. It is still only an opinion.

A warranty is a policy sold to the buyer that warrants that specific items in the home are in sound condition and will remain in sound condition for a specified period of time. Typically, the warranty company never inspects the home. The warranty company uses actuarial tables to determine the expected life of the warranted items and charges the customer a fee for the warranty that will hopefully cover any projected loss and make a profit for the warranty seller. It is essentially an insurance policy.

The service that we have provided you is an inspection. We make no warranty of this property. If you desire warranty coverage, please see your real estate agent for details about any warranty plan to which their firm may have access.

WINDOWS / FIREPLACES / ATTIC REMRKS

Window Frames and Sills

Window frames and sills often are found to have surface deterioration due to condensation that has run off the window and damaged the varnish. Usually this can be repaired with a solvent style refinisher and fine steel wool. This is sometimes a sign of excess humidity in the house.

See comments regarding caulking doors and windows above (Chimneys/Gutters/Siding).

Fireplaces

It is important that a fireplace be cleaned on a routine basis to prevent the build-up of creosote in the flue, which can cause a chimney fire.

Masonry fireplace chimneys are normally required to have a terra cotta flue liner or 8 inches of masonry surrounding each flue in order to be considered safe and to conform to most building codes.

During visual inspections, it is not uncommon to be unable to detect the absence of a flue liner either because of stoppage at the firebox, a defective damper or lack of access from the roof.

Wood burners

Once installed, it can be difficult to determine proper clearances for wood burning stoves. Manufacturer specifications, which are not usually available to the inspector, determine the proper installation. We recommend you ask the owner for paperwork verifying that it was installed by a professional contractor.

Ventilation

Ventilation is recommended at the rate of one square foot of vent area to 300 square feet of attic floor space, this being divided between soffit and rooftop. Power vents should ideally have both a humidistat and a thermostat, since ventilation is needed to remove winter moisture as well as summer heat. Evidence of condensation, such as blackened roof sheathing, frost on nail heads, etc. is an indication that ventilation may have been or is blocked or inadequate.

Insulation

The recommended insulation in the attic area is R-38, approximately 30cm. If insulation is added, it is important that the ventilation is proper.

Smoke Detectors

Smoke detectors should be tested monthly. At least one detector should be on each level.

Vapour Barriers

The vapour barrier should be on the warm side of the surface. Older homes were often built without vapour barriers. If the vapour barrier is towards the cold side of the surface, it should be sliced or removed. Most vapour barriers in the attic are covered by insulation and therefore, not visible.

Safety Glazing

Safety glazing requirements vary depending on the age of the home. Every attempt is made to identify areas where the lack of safety glazing presents an immediate safety hazard, such as a shower door. In some older homes it is difficult to determine if safety glazing is present, since the glass is not marked. Therefore, no representation is made that safety glazing exists in all appropriate areas.

Insulated Glass

The broken seals are not always detectable due to dirty windows, covered windows, etc. In most cases, leaking glass seals take some time before they are evident.

BASEMENT REMARKS

Basement

Any basement that has cracks or leaks is technically considered to have failed. Most block basements have step cracks in various areas. If little or no movement has occurred, and the step cracks are uniform, this is considered acceptable. Horizontal cracks in the third or fourth block down indicate the block has moved due to outside pressure. They can be attributed to many factors, such as improper grading, improperly functioning gutter and downspout system, etc. Normally, if little or no movement has taken place and proper grading and downspouts exist, this is considered acceptable. If the wall containing the stress crack(s) has moved considerably, this will require some method of reinforcement. Basements that have been freshly painted or tuck-pointed should be monitored for movement. This will be indicated by cracks reopening. If cracks reappear, reinforcement may be necessary. Reinforcing a basement wall can become expensive.

Foundation (Covered Walls)

Although an effort has been made to note any major inflections or weaknesses, it is difficult at best to detect these areas when walls are finished off, or basement storage makes areas inaccessible. *No representation is made as to the condition of these walls.*

Monitor indicates that the walls have stress cracks, but little movement has occurred. In our opinion, the cracks should be filled with mortar and the walls monitored for further movement and cracking. If additional movement or cracking occurs, re-enforcements may be necessary.

Have Evaluated — we recommend that the walls be re-evaluated by a structural engineer or basement repair company and estimates be obtained if work is required.

Vapour Barrier

Floors that are dirt or gravel should be covered with a vapour barrier.

Moisture Present

Basement dampness is frequently noted in houses and in most cases the stains, moisture or efflorescence present is a symptom denoting that a problem exists outside the home. Usual causes are improper downspout extensions or leaking gutters and/or low or improper grade (including concrete surfaces) at the perimeter of the house. A proper slope away from the house is one inch per foot for four to six feet.

Expensive solutions to basement dampness are frequently offered, and it is possible to spend thousands of dollars on solutions such as pumping out water that has already entered or pumping of chemical preparations into the ground around the house, when all that may be necessary are a few common sense solutions at the exterior perimeter. However, this is not intended to be an exhaustive list of causes and solutions to the presence of moisture. *No representation is made to future moisture that may appear.*

Palmer Valve

Many older homes have a valve in the floor drain. This drain needs to remain operational.

Drain Tile

We offer no opinion about the existence or condition of the drain tile, as it cannot be visibly inspected.

Basement Electrical Outlets

We recommend that you have an outlet within 2 meters of each appliance. The appliance you plan to install may be different than what exists; therefore the inspection includes testing a representative number of receptacles that exist. It is also recommended to have ground fault circuit interrupts for any outlet in the unfinished part of the basement and crawl spaces.

PLUMBING REMARKS

Wells

Examination of wells is not included in this visual inspection. It is recommended that you have well water checked for purity by the local health authorities and, if possible, a check on the flow of the well in periods of drought. A well pit should have a locked cover on it to prevent anyone from falling into the pit.

Septic Systems

The check of septic systems is not included in our visual inspection. You should have the local health authorities or other qualified experts check the condition of a septic system.

In order for the septic system to be checked, the house must have been occupied within the last 30 days.

Water Pipes

Galvanized water pipes rust from the inside out and may have to be replaced within 20 to 30 years. This is usually done in two stages: horizontal piping in the basement first and vertical pipes throughout the house later as needed.

Copper pipes usually have more life expectancy and may last as long as 60 years before needing to be replaced.

Polybutylene pipes are grey pipes that have a history of failure and should be examined by a licensed plumber.

Hose Bibs

During the winter months it is necessary to make sure the outside faucets are winterized. This can be done by means of a valve located in the basement. Leave the outside faucets open to allow any water standing in the pipes to drain, preventing them from freezing. Hose bibs cannot be tested when winterized.

Water Heater

The life expectancy of a water heater is 5-10 years. Water heaters generally need not be replaced unless they leak. It is a good maintenance practice to drain 5-10 gallons from the heater several times a year. *Missing relief valves or improper extension present a safety hazard.*

Water Softeners

During a visual inspection, it is not possible to determine if water is being properly softened.

Plumbing

The temperature/pressure valve should be tested several times a year by lifting the valve's handle. Caution: very hot water will be discharged. If no water comes out, the valve is defective and must be replaced.

Shut-Off Valves

Most shut-off valves have not been operated for long periods of time. We recommend operating each shut-off valve to: toilet bowl, water heater, under sinks, main shut-off, hose faucets, and all others. We recommend you have a plumber do this, as some of the valves may need to be repacked or replaced. Once the valves are in proper operating order, we recommend opening and closing these valves several times a year.

Polybutylene Piping

This type of piping has a history of problems and should be examined by a licensed plumber and repaired or replaced as necessary.

MECHANICAL DEVICES MAY OPERATE AT ONE MOMENT AND LATER MALFUNCTION; THEREFORE, LIABILITY IS SPECIFICALLY LIMITED TO THOSE SITUATIONS WHERE IT CAN BE CONCLUSIVELY SHOWN THAT THE MECHANICAL DEVICE INSPECTED WAS INOPERABLE OR IN THE IMMEDIATE NEED OF REPAIR OR NOT PERFORMING THE FUNCTION FOR WHICH IS IT WAS INTENDED AT THE TIME OF INSPECTION.

HEATING SYSTEM REMARKS

HEATING AND AIR CONDITIONING units have limited lives. Normal lives are:

CAC FIDED HOT AID	15.05
GAS-FIRED HOT AIR	
OIL-FIRED HOT AIR	.20-30 years
CAST IRON BOILER	. 30-50 years
(Hot water or steam)	or more
STEEL BOILER	. 30-40 years
(Hot water or steam)	or more
COPPER BOILER	. 10-20 years
(Hot water or steam)	
CIRCULATING PUMP (Hot water)	
AIR CONDITIONING COMPRESSOR.	8-12 years
HEAT PUMP	8-12 years

Gas-fired hot air units that are close to or beyond their normal lives have the potential of becoming a source of carbon monoxide in the home. You may want to have such a unit checked every year or so to assure yourself that it is still intact. Of course, a unit of such an age is a good candidate for replacement with one of the new, high efficiency furnaces. The fuel savings alone can be very attractive.

Boilers and their systems may require annual attention. If you are not familiar with your system, have a heating contractor come out in the fall to show you how to do the necessary things. *Caution: do not add water to a hot boiler!*

Forced air systems should have filters changed every 30 to 60 days of the heating and cooling season. This is especially true if you have central air conditioning. A dirty air system can lead to premature failure of your compressor - a \$1,500 machine.

Oil-fired furnaces and boilers should be serviced by a professional each year. Most experts agree you will pay for the service cost in fuel saved by having a properly tuned burner.

Read the instructions for maintaining the humidifier on your furnace. A malfunctioning humidifier can rust out a furnace rather quickly. It is recommended that the humidifier be serviced at the same time as the furnace, and be cleaned regularly. *During a visual inspection it is not possible to determine if the humidifier is working.*

Have HVAC Technician Examine - A condition was found that suggests a heating contractor should do a further analysis. We suggest doing this before closing.

Heat exchangers cannot be examined nor their condition determined without being disassembled. Since this is not possible during a visual, non-technically exhaustive inspection, you may want to obtain a service contract on the unit or contact a furnace technician regarding a more thorough examination.

Testing pilot safety switch requires blowing out the pilot light. Checking safety limit controls requires disconnecting blower motor or using other means beyond the scope of this inspection. If furnace has not been serviced in last 12 months, you may want to have a furnace technician examine.

CO Test - This is not part of a non-technical inspection.

Combustible Gas Test (Potential Safety Hazard) - If a combustible gas detector was used during the inspection of the furnace and evidence of possible combustible gases was noted, we caution you that our test instrument is sensitive to many gases and not a foolproof test. None-the-less, this presents the <u>possibility</u> that a hazard exists and could indicate that the heat exchanger is, or will soon be, defective.

COOLING SYSTEM / ELECTRICAL REMARKS

Electrical

Every effort has been made to evaluate the size of the service. Three wires going into the home indicate 240 volts. The total amps are sometimes difficult to determine. We highly recommend that ground fault circuit interrupters (G.F.C.I.) be connected to all outlets around water. This device automatically opens the circuit when it senses a current leak to ground. This device can be purchased in most hardware stores. G.F.C.I.'s are recommended by all outlets located near water, outside outlets, or garage outlets. Pool outlets should also be protected with a G.F.C.I.

The G.F.C.I. senses the flow of electricity through a circuit. If more current is flowing through the black ("hot") wire than the white ("neutral") wire, there is a current leakage. The G.F.C.I., which can sense a ground leak of as little as .005 amps, will shut off the current in 1/40 of a second, which is fast enough to prevent injury.

If you do have G.F.C.I.'s, it is recommended that you test (and reset) them monthly. When you push the test button, the reset button should pop out, shutting off the circuit. If it doesn't, the breaker is not working properly. If you don't test them once a month, the breakers have a tendency to stick, and may not protect you when needed.

Knob and tube wiring found in older homes should be checked by an electrician to insure that the wire cover is in good condition. Under no circumstances should this wire be covered with insulation. Recess light fixtures should have a baffle around them so that they are not covered with insulation. The newer recessed fixtures will shut off if they overheat.

Federal Pacific electrical panels may be unsafe. See www.google.com and search for "Federal Pacific" for additional and up-to-date information.

Aluminum wiring in general lighting circuits has a history of overheating, with the potential of a fire. If this type of wiring exists, a licensed electrical contractor should examine the whole system.

Arc Faults

In some areas, arc faults are required in new homes, starting in 2002. These control outlets in the bedrooms.

Reverse Polarity

A common problem that surfaces in many homes is reverse polarity. This is a potentially hazardous situation in which the hot and neutral wires of a circuit are reversed at the outlet, thereby allowing the appliance to incorrectly be connected. This is an inexpensive item to correct.

Each receptacle has a brass and silver screw. The black wire should be wired to the brass screw and the white wire should go to the silver screw. When these wires are switched, this is called "reverse polarity". Turning off the power and switching these wires will correct the problem.

Main service wiring for housing is typically 240 volts. The minimum capacity for newer homes is 100 amps, though many older homes still have 60 amp service. Larger homes or all electric homes will likely have a 200 amp service.

Main service wiring may be protected by one or more circuit breakers or fuses. While most areas allow up to six main turnoffs, expanding from these panels is generally not allowed.

Cooling

Testing A/C System and Heat Pump - The circuit breakers to A/C should be on for a minimum of 24 hours and the outside temperature at least 15 ° C for the past 24 hours or an A/C system cannot be operated without possible damage to the compressor. Check the instructions in your A/C manual or on the outside compressor before starting up in the summer. Heat pump can only be tested in the mode it's running in. Outside temperature should be at least 15 ° C for the past 24 hours to run in cooling mode.

Temperature differential, between 7°-15°, is usually acceptable. If out of this range, have an HVAC contractor examine it. It is not always feasible to do a differential test due to high humidity, low outside temperature, etc.